BIN Perfect destination for IT sector

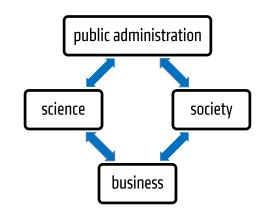


- Lublin IT Upland is an initiative of the City of Lublin that supports the development of the IT industry
- The programme was established in 2012 in response to the demand from the IT industry and the academic community
- The project is based on cooperation on business, science, society, local government and business environment institutions
- Lublin's ICT sector is powered by large corporations, medium and small enterprises and start-ups



Ø

COOPERATION





The development of the Lublin IT Upland

ICT companies



2011



2020

662 over 1,800

Number of computer science students



Number of people working in IT in companies with more than 10 employees



- 4,865 employed in the 65 largest ICT companies
- Priority sector in Lublin's strategy
- The main specialisations of IT companies are business solutions, IT outsourcing, dedicated IT systems, mobile and web applications, IoT solutions, web designing/ marketing/ e-commerce, IT for medicine, consultings
- One of the best developed IT companies







Programming languages

ø

- Java
- Javascript
- Python
- C#
- Objective C + Swift
- [/[++
- Go
- Scala
- Kotlin



CODETE

Billennium





lingaro





intive

Capgemini

britenet

ONWELØ



TRANSITION TECHNOLOGIES MANAGED SERVICES

Clusters

Eastern ICT Cluster			
174	158		
number of members in the cluster	number of enterprises in the cluster		
Lublin Teleinformation Cluster			
77	77		
number of members in the cluster	number of enterprises in the cluster		
Klaster-Group.pl			
26	25		
number of members in the cluster	number of enterprises in the cluster		







Academic

potential

2019-2020

60,315

14,522

students

graduates

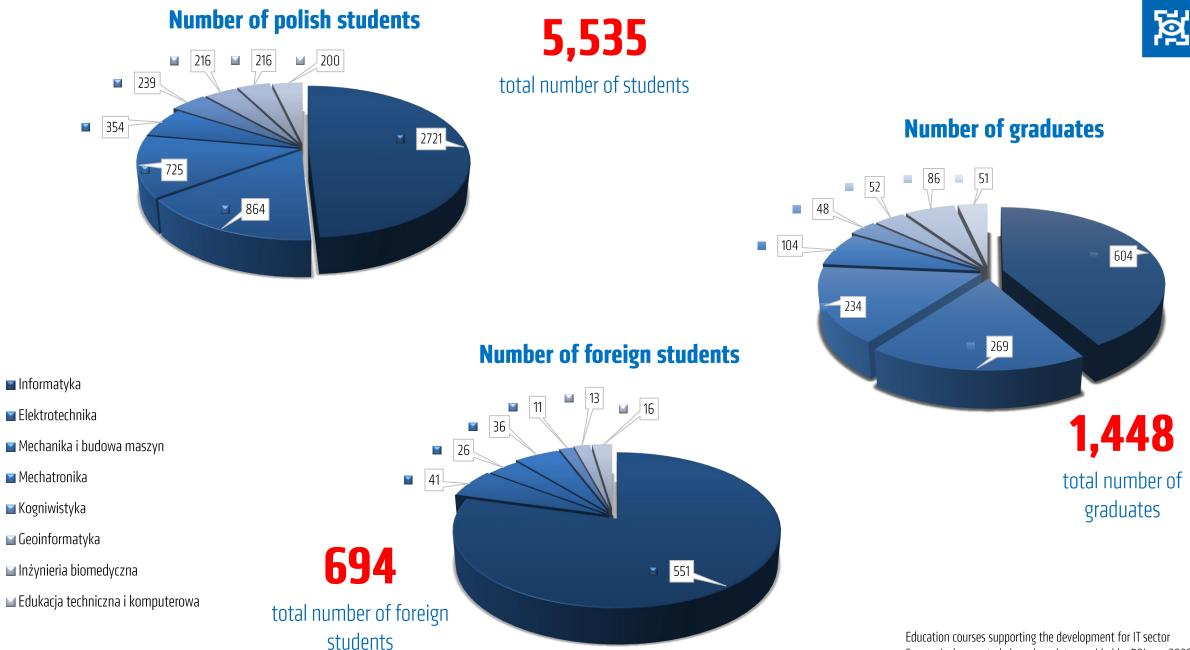
6,707

Ø

9 Universities in Lublin:

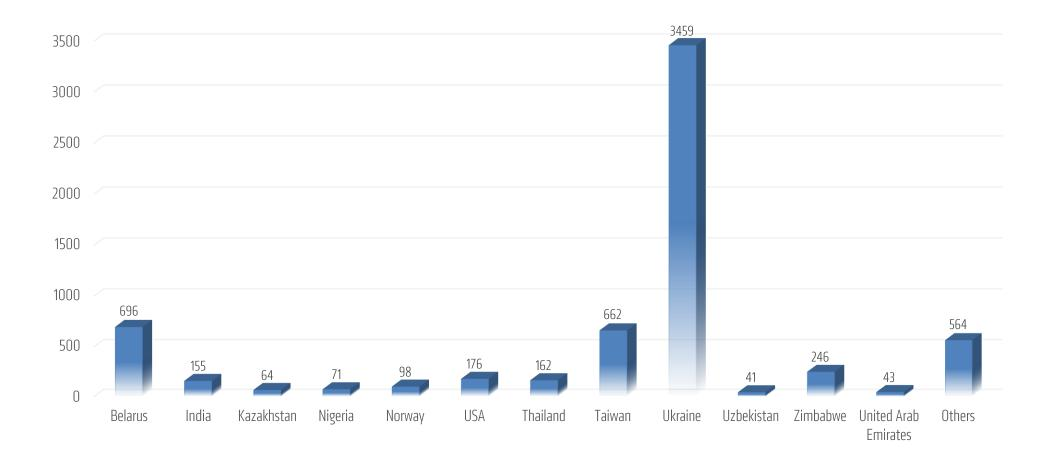
- Maria Curie-Skłodowska University
- The John Paul II Catholic University of Lublin
- Lublin University of Technology
- The University of Life Sciences in Lublin
- The Medical University of Lublin
- University of Economics and Innovation in Lublin
- Vincent Pol University in Lublin
- College of Enterprise and Administration in Lublin
- Higher School of Social Sciences in Lublin



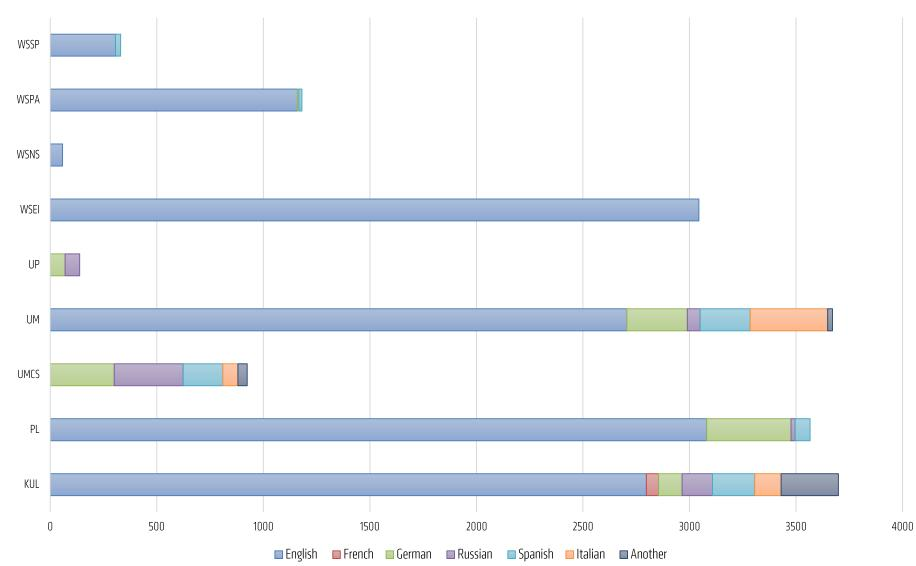


Education courses supporting the development for IT sector Source: In-house study based on data provided by POL-on, 2020

NUMBER OF INTERNATIONAL STUDENTS IN LUBLIN BY COUNTRY OF ORIGIN IN THE ACADEMIC YEAR 2019/2020



Students who are learning a foreign language in the form of compulsory foreign language course in the academic year 2019/2020

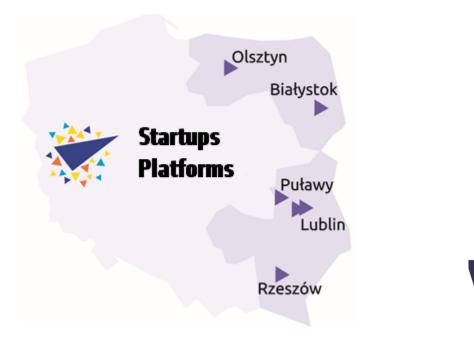


Source: In-house study based on data provided by POL-on, 2020



Lublin

innovations ecosystems



4th place in Poland

in terms of the number of startups (according to Startup Poland Report 2018 i 2019)

3 Startups Platform

19 Incubators and accelerators

Bussines Angels Networks Investment funds









Office space in Lublin

207,874sqm

Existing office space

16,904sqm

Office space for rent

12 EUR/M Base rent in Q3 2020 **52** Number of modern office buildings

> **8%** Vacancy rate

38,715sqm

Office space under construction and preparation

Existing buildings			
Class	Number of buildings	Area	
А	13	108,153	
В	39	99,721	
Total	52	207,874 sqm	

Office space in Lublin

Facilities under development

Name	Location	Area
Wojciechowska 91	Wojciechowska Street 9a	6,700
CZ Office Park D	Kraśnicka Avenue	16,000
G7 Inter Office	Gęsia Street 7	16,000
Total 38,700sqm		38,700 sqm





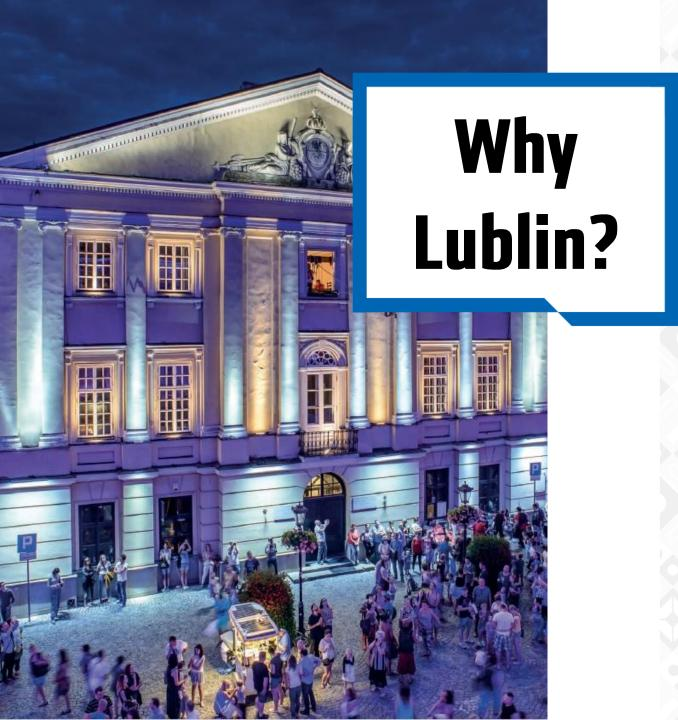
CZ Office Park

- Biggest office centre in Lublin
- Over 20,000 sqm of the total leasable area
- Excellent location, near the city's main transport routes and academic centres
- Class A building with energy-efficient facade technology

Spokojna 2

- 7 storeys above ground and almost 18,500 sqm of office space
- Over 3,600 sqm service area
- Located in the very centre of the city
- About 10 minutes away from the railway station and just over 20 minutes away from the Lublin Airport
- Class A+ building





- Lublin is the largest economic, academic and cultural centre of Eastern Poland
- The city is developing dynamically and its growing attractiveness is determined by the combination of many positive phenomena, such as proinvestment activity of the local government
- The priority industries for Lublin are concentrated around the Lublin Uplands. In addition to the Lublin IT Upland and BPO/SSC sectors, these are also Lublin Medical Upland, Lublin Biotechnology Upland, Lublin Automotive and Machinery Upland and Lublin Aviation Upland which ensures an extensive network cooperation and many uniqe opportunities for exchange of knowledge expertise and know-how
- Lublin offers attractive investment areas in the Special Economic
 Zone and on terrain of former car factory, next to the S17 express
 road (Warsaw-Lublin) and only 10 km from the Lublin Airport
- Employment and operational costs in Lublin are 20% lower than in western Poland
- Low (per year) rotation of employees, compared with 30% in western Poland





City of Lublin in rankings:

- Ist place (among 8 most attractive Polish cities for business, Report "Business Environment Assessment Study" Antal, Cushman&Wakefield, Vastin 2019):
 - ✓ category "Real Estate"
 - category "Employment potential"
 - ✓ category "Support for public administration"
- **5th place** (among all Polish municipalities with the amount of almost PLN 4 billion, Ranking of municipalities in terms of implementation of projects using EU funds CSO 2019):
 - \checkmark category use of EU funds
- **6th place** (fDI Magazine ranking "Polish cities of the future 2019/2020"):
 - ✓ human capital and lifestyle
- 8th place (out of 75 emerging market metropolises in Europe, Emerging Europe Business-Friendly City Perception Survey 2019):
 - category "Economic Potential"





CERTYFIKAT Smart City

Miasto Lublin

Certyfikat na zgodność pomiaru wskażników usług miejskich i jakości życia z wymaganiami normy PN-ISO 37120:2015-03

Verney Schwerter

dr inż. Tomasz Schweitzer PREZES POLSKI KOMITET NORMALIZACYJNY

Smart City in Lublin:

- Smart office
 - ✓ Geospatial Information System of Lublin
 - Mathematical model of the water supply network and the sanitary sewerage network of Lublin
- Smart technology
 - ✓ Traffic Management System
 - Open Data, Cloud Center
- Smart citizens
 - Citizens participation in Lublin development process
 Lublin 2030 Strategy

Demographics

339,682

Population of Lublin

52%

609,365

Populations of the Lublin Metropolitan Area

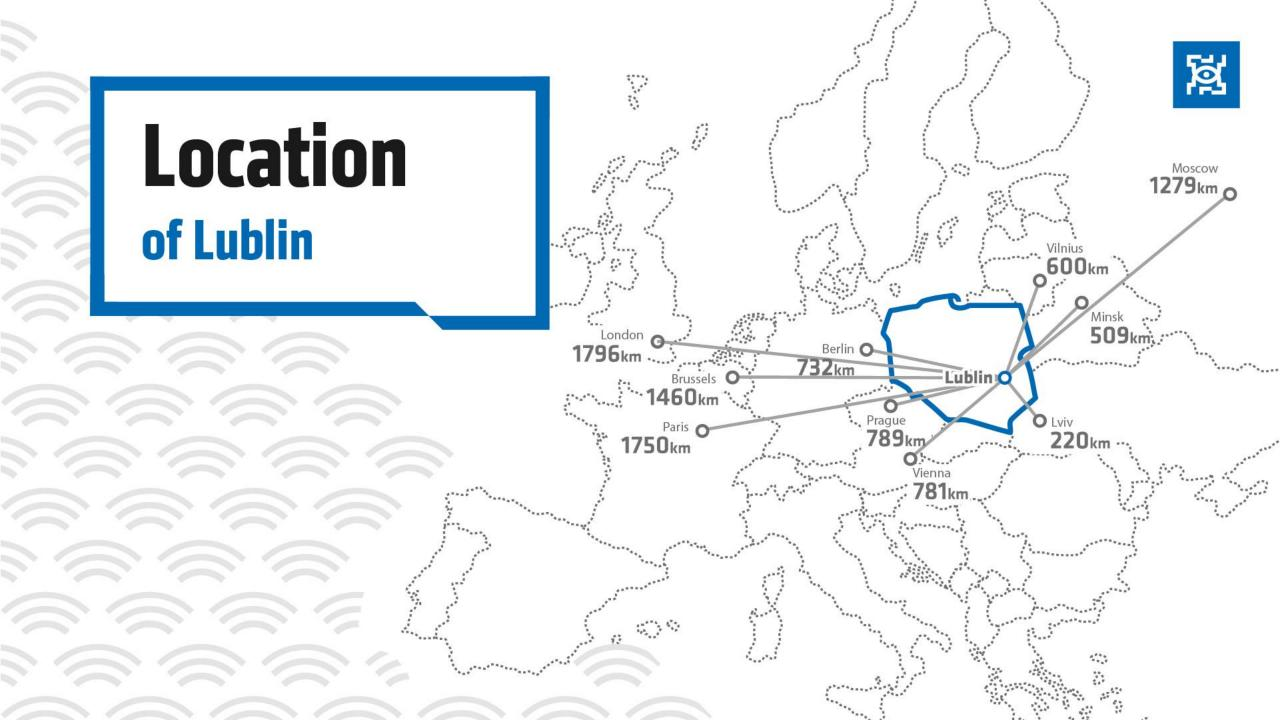
62,4%

Working age population

Population under 40

5,6% Unemployment rate in December 2020









Quality of Life

- Highest quality of life index in the PwC Report on Polish metropolises (122 pts against the among of 100 pts)
- Rich cultural offer with over 50 festivals yearly, e.g. Night of Culture, Jagiellonian Fair, Magician's Carnival
- Rich offer of leisure activities, including cycling paths, water skiing, sailing, canoeing at the Zemborzyce Lake and a golf fields in the vicinity of Lublin

Litewski Square

Aqua Lublin

Arena Lublin



Meeting of Cultures Centre

ø

Gal 18 3 1

-

Thank you



Marzena Strok-Sadło Head of Economic ecosystems and business infrastructure Office 81 466 25 05 marzena.sadlo@lublin.eu

Strategy and Entrepreneurship Department Lublin Municipal Office Bernardynska 3, 20-109 Lublin